





#### INTRODUCTION TO OPEN-END BELTS

Megadyne started manufacturing moulded transmission belts in 1957 and extruding open ended belts in 1975. Megalinear open length belts are manufactured in thermoplastic polyurethane, that gives superior wear and abrasion resistance. Various types of steel cord, offer good running characteristics, even under high tractive loads. Advanced production processes, allow the ability to engineer bespoke technical design solutions to meet market demands. By selecting from a range of components and materials, Megalinear belts can be manufactured to perform in even the most demanding applications. **MEGALINEAR** open-end belts are particularly suited where the most precise accuracy of position, low noise and long maintenance free cycles are the key requirements.

Megadyne has expanded the Megalinear range to include:

- MEGALINEAR QST
- MEGALINEAR GW
- MEGALINEAR FC FCM XMD
- MEGALINEAR MEGAC4T™


Uniquely designed to reduce the noise levels, generated during high speed operations, **MEGALINEAR QST** is completely self-tracking without the need for flanged pulleys. The nylon faced helical offset teeth design, provides a high torque capacity.

For heavier applications, Megadyne have introduced the **MEGALINEAR GW**, a high performance thermoplastic polyurethane belt. Superior load capacities can be achieved due to the high shear strength of the tooth design, coupled with high tension, steel zinc coated cords, MEGALINEAR GW guarantees a greater transmittable power under continuous high loads.


**MEGALINEAR FC** is a new range of belts of the MEGALINEAR family. Specifically introduced for the food processing industry, MEGALINEAR FC is manufactured with Food Contact approved materials, according to European regulations EU 1935/2004, EU 10/2011 and EU 174/2015. It's manufactured in T5/T10 pitches without nose gap between the teeth and available with a variety of backing profiles, for all kinds of conveying and processing applications. These advanced FDA synchronous belts have excellent resistance to chemicals and corrosion, certified for wet and dry food contact. The homogenous belt design ensures a significantly greater service life, with a high level of hygienic integrity.

On request and with minimum quantity, it's possible to produce **MEGALINEAR FCM**, made in sky blue colour (RAL 5012) and certified for direct contact with dry and wet food.

Both MEGALINEAR FC AND FCM can be made with a special Metal and X-Ray detectable compound. **MEGALINEAR XMD** decreases the risk of contamination from belt fragments protecting Consumer Safety.







#### **INTRODUCTION TO OPEN-END BELTS**



MEGAG4T

Megalinear Adaptable Cleats For

**T**ransport - is the most versatile belt ever!

Its design with quick and easy interchangeable profiles means you can use the same belt for a wide variety of applications, transporting goods of different shapes on a single transport system with a minimum of downtime!

Thanks to their features, Megalinear belts can be successfully used in a wide range of applications such as:

- automatic sliding doors and garage opening system
- elevators
- · automated handling devices
- linear drivers
- positioning system
- conveyors
- wood industry
- · textile machine
- serigraphic industry
- · glass industry
- stone and marble industry
- packaging industry
- robot systems
- tobacco industry
- paper and carton industry
- chemist and pharmaceutical industry
- Food industry

Megadyne has developed a very wide range of solutions with numerous tooth designs, tensile members and compound, suitable for all applications.

### STANDARD RANGE

MXL •

MXL • XL • L • H • XH

T2,5 • T5\* • TT5 • T10\* • T20

AT3 • AT5 • AT10 • MEGAC4T™ AT10 • AT20

MTD3 • MTD5 • MTD8 • MTD14

RPP5 • RPP8 • RPP14 • RPP14XHP

STD5 • STD8

HG • TG5 • TG10K6 • TG10K13 • TG20 • ATG5 • ATG10 • ATG20

**QST5 • QST8 • QST14** 

GW14 • GW20

P1 • P2 • P3 • P4


<sup>\*</sup> Available in Food Contact (FC) / X-Ray and Metal detectable (XMD) versions.

#### CLASSIFICATIONS

#### **CLASSIFICATIONS**

Megalinear Timing Belts are manufactured in thermoplastic polyurethane, with single parallel steel cords. This type of belts, developed by our Research & Development, offers good running characteristics and high traction loads. They are especially suited for power transmission and conveying with high loads and speeds. The addition of a nylon coating on the teeth during production enhances the running properties for specific applications and reduces the noise due to a lower frictional coefficient. An extra thickness of special coating is also possible on the back of the belt offering extra protection against aggressive or heavy products.

- 1. The body of the belts is white thermoplastic polyurethane 92 ShA, characterized by high levels of wear resistance even in the presence of shock and surge loading.
- 2. High strength S and Z parallel zinked steel tension members allow high breaking load and extremely low elongation. The combination of these high grade materials improves belt performances which can be summarised as follows:
  - exceptional resistance to abrasion and tooth shear
  - low coefficient of friction
  - high flexibility
  - ozone and temperature resistance (-25 °C / +80 °C)
  - oil, grease and gasoline resistance



#### MECHANICAL AND CHEMICAL CHARACTERISTICS

- Constant dimensions
- Noiseless
- Free maintenance
- High flexibility
- High resistance steel traction cords, with little stretching and top flexibility
- Linear speeds up to 20 m/s
- Low pretension
- Constant length
- High abrasion resistance
- Ageing, Hydrolysis, Ozone resistant
  - Working temperature -25 °C / +80 °C
  - High resistance to Oils, Greases and Gasoline
  - Fairly Acid-proof and Alkali-proof

#### **BODY**

Megalinear belts are manufactured with white thermoplastic Polyurethane 92 ShA as standard.

Special compounds (different hardnesses, special properties) are available on request. Special compound and cords have to be tested and homologated on the application. Megadyne is not responsible for wrong functioning of special products. Here under some PU characteristics:

Water No problem in normal or sea clean water, at room temperature.

Over 60 °C there is a fast decrement of breaking strength.

**Acids** In acid diluted proportions, at room temperature, this PU is moderately attacked.

In high concentration acid solutions, this PU has a very short lifespan.

Over 50 °C, acids are always dangerous for Thermoplastic PU.

**Alkalis** In alkalis diluted proportions, at room temperature, this PU is moderately attacked.

In high concentration alkaline solutions, this PU has a very short lifespan.

Over 50 °C, alkalis are always dangerous for Thermoplastic PU.

Thermoplastic PU is insoluble in the greater part of solvents. Solvents

Only the very polar solvents (same as tetrahydrofuran, dimethylformamide, n-methylpyrrolidone)

can dissolve or tight damage PU.

The Esters or the Ketons (same as ethyl acetate or methylethylketene) can usually produce a

bulge, decreasing mechanical characteristics.

The Hydrocarbons aromatic and the Hydrocarbons aliphatic produce very high bulge.

All the effects increase by increasing temperature.

Oils PU has a high resistance to mineral pure oils (lubrificants, engine oils, combustible oils).

Usually, high performance syntetic oils, due to special additives contained, can be incompatible

with Thermoplastic PU, especially at high temperature.

#### **CLASSIFICATIONS**

**Greases** PU has a high resistance to mineral pure greases (lubrificants greases).

Usually, high performance syntetic greases, due to special additives contained, can be

incompatible with Thermoplastic PU, especially at high temperature.

**Fuels** Good resistance to petrols without Alcohols.

In presence of Alcohols, Thermoplastic PU can suffer deterioration.

Fuels including Aromatiche stuffs can produce reversible bulges.

**Microorganisms** In presence of grime, containing humidity, Microorganisms can develop.

In case that Microbic attack can produce danger, you have to use a special kind of PU.

Weather agents Good resistance to atmospheric agents. White colour can change to light yellow under long UV

exposure. In any case this hasn't influence on mechanical resistance.

#### **CORDS**

HF

**HPF** 

#### Standard cord Kevlar

Megalinear is manufactured with S and Z parallel zinked steel cords as standard.

Kevlar tension cords are suggested for:

Non magnetic, for use in drives with metal detectors

Widely used in the food industry

• Applications in damp evoironement must be avoided

Kevlar cord belts have a lower dimentional stabiliy compared to stell cord belts. Length and

tollerance may change.

**HP** High Performance cords have 25% more strength capacity than standard cords. They are

recommended for high repeatability applications.

High Flexibility cords can accept smaller pulley and idler diameters than standard cords. They

are suitable for multi-shaft drives with severe reverse bending.

High Performance and Flexibility cords have 25% more strength capacity like the HP cords, but they are more flexible than the HP cords. They are suggested for high performance and

multi-shaft drives.

**Stainless steel** Stainless steel cords have 25% less strength capacity than standard cords.

They are recommended for water applications.

## COATING

Megalinear can be manufactured with special coating on the teeth or on the back. Please check on page 120 and 121.

#### **IDENTIFICATION CODE**

Using the information in the table below, it is possible to identify the correct belt for every application.

The code is composed of letters and numbers as the following example::

| 1 | 2    | 3    |   | 4  |   | 5     |   | 6                    |
|---|------|------|---|----|---|-------|---|----------------------|
| J | + 50 | + AT | + | 10 | + | 10000 | + | SPECIAL MANUFACTURES |

1) **J** joined belt.

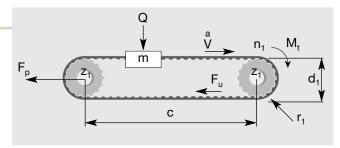
**ML** Megalinear belt open-end.

2) **50** this number indicates the width of requested belt. The value is in mm for a belt with a pitch in mm, and in inches for a belt with a pitch in inches.

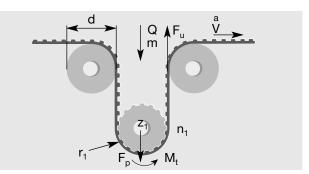
- 3) **AT** this code composed by letters indicates the selection of profile.
- 4) 10 this number indicates the standard pitch of the belt. It is expressed in mm.
- 5) 10000 the last number indicates the length of the belt always in mm regardless of pitch.
- 6) **SPECIAL MANUFACTURES:** 
  - special cords as Kevlar or HP or HF or HPF or stainless steel
  - special compound as different hardness 85 ShA or different colours (black red yellow blue)
  - extra coating NFT or NFB or AVAFC or Tenax or Linatex or Honey comb or PU black cellulose or PU yellow or Neoprene rubber.

#### **TECHNICAL CALCULATION**

#### **LINEAR MOTION BELT**

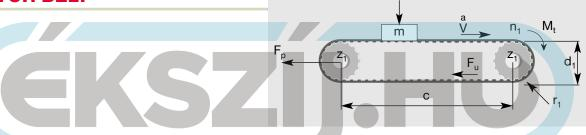


#### **OMEGA LINEAR MOTION BELT**



Q

#### **CONVEYOR BELT**



The following pages contain data, formulae and tables that are required to design a new belt drive.

For critical and difficult drives, it is raccomended that you contact our Application Department for advice.

| Symbol                    | Unit | Definition                                   | Symbol                | Unit             | Definition                                      |
|---------------------------|------|--|-----------------------|------------------|---|
| a                         | m/s² | acceleration                                 | 9                     | m/s <sup>2</sup> | gravity (9,81)                                  |
| b                         | mm   | belt width                                   | μ                     | -                | friction coefficient                            |
| С                         | -    | safety factor                                | m                     | Kg               | conveyed mass                                   |
| Δ <b>I/</b> <sub>00</sub> | ‰    | elongation                                   | M <sub>t</sub>        | Nm               | drive torque                                    |
| d                         | mm   | idler pitch diameters                        | n,                    | 1/min            | revs/min (RPM) of drive sprocket 1              |
| d,                        | mm   | sprocket pitch diameter                      | P                     | KW               | drive power                                     |
| F <sub>p</sub>            | Ν    | pretension                                   | Q                     | Ν                | force exerted by mass (m)                       |
| F.                        | Ν    | peripheral force                             | V                     | m/s              | belt speed                                      |
| F <sub>p spec</sub>       | N/cm | transmittable force per tooth per unit width | <b>Z</b> i            |                  | number of teeth of sprocket                     |
| MTL                       | Ν    | max traction load                            | Z <sub>m</sub>        |                  | number of teeth in mesh on driver sprocket (12) |
| BS                        | Ν    | breaking strength                            | <b>Z</b> L            |                  | number of teeth of large pulley                 |
| C                         | mm   | centre distance                              | <b>Z</b> <sub>s</sub> |                  | number of teeth of small pulley                 |
|                           |      |  | р                     |                  | belt pitch                                      |

Max traction load is maximum acceptable traction on cords. Breaking strength is necessary load to break belt cords. Elongation is belt elongation under load.

#### **USEFUL FORMULAE AND CONVERSION FACTORS**

$$V = \frac{d_1 \cdot n_1}{19100} \qquad n_1 = \frac{V \cdot 19100}{d_1} \qquad d_1 = \frac{V \cdot 19100}{n_1} \qquad Q = m \cdot g$$

$$P = \frac{M_t \cdot n_1}{9550} \qquad M_t = \frac{9550 \cdot P}{n_1} \qquad M_t = \frac{F_u \cdot d_1}{2000}$$

#### TECHNICAL CALCULATION

#### **CHOICE OF BELT PITCH AND SPROCKETS**

For optimum belt pitch see tables on page 10.

For optimum choice of sprocket size, it is desiderable to have as near to 12 teeth in mesh as possible.

For horizontal & conveying drives  $F_{\mu} = (m \cdot a) + (m \cdot g \cdot \mu)$ Knowing mass. (Note: values of  $\mu$  can be found in table 1 on page 11).  $\begin{aligned} F_u &= (m \cdot a) + (m \cdot g) \\ F_u &= 2000 \ M_t / d_1 \\ F_u &= 19.1 \cdot 10^6 \cdot P / (d_1 \cdot n_1) \end{aligned}$ → For vertical drives Knowing drive torque

Knowing drive power

#### **BELT WIDTH AND PROFILE ESTIMATION**

The belt width b should be calculated using the following formula

 $b = (F_u \cdot c_s \cdot 10) / (F_{p \text{ spec}} \cdot Z_m)$ = safety factor from page 11 table 4

= from above calculation

 $Z_m$  = number of teeth in mesh on driver sprocket

 $Z_{m}^{"}$  =  $[0.5 - \frac{4 \cdot p}{79 \cdot c} (Z_{L} - Z_{s})] \cdot Z_{s}$ 

= (if calculated  $Z_m > = 12$  for an open-end application use  $Z_m = 12$ )

= (if calculated  $Z_m > = 6$  for a joined application use  $Z_m = 6$ )

 $F_{p \text{ spec}}$  = transmittable force per tooth per unit width (see table on belt data pages)

#### PRE-TENSIONING

The suggested installation tension:

= 2 • F, for linear and omega linear movement applications

= F, for conveyor applications

#### **CORD CHECK**

The maximum allowable tensile load of the belt pitch/width combination selected (see tables on belt data pages):

max traction load of choosen belt >  $\frac{F_p}{2}$  + ( $F_u \cdot C_s$ )

#### SPROCKET AND IDLER DIAMETER CHECK

Ensure that all selected pulley and idler diameters are equal to or greater than the minimum values specified in corresponding belt data page.

#### **ELONGATION**

When the belt is operating there will be an elongation proportional to max traction load:

 $\Delta I/_{00} = (F_{\mu} \cdot 4) / \text{max traction load}$ 

# **LINEAR MOTION CALCULATION EXAMPLE (OPEN-END BELT)**

#### **MACHINE DATA**

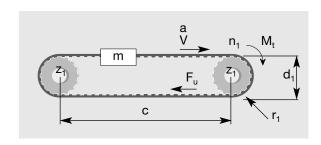
 $C = 2.000 \, \text{mm}$ 

 $d_1 = 76 \text{ mm}$ 

 $n_1 = 300 RPM$ 

P = 1.8 KW

low fluctuating load



#### **CHOICE OF BELT PITCH AND SPROCKETS**

According to the belt pitch selection table n.1 on page 10 considering the values of P and  $n_1$ , we select RPP8 belt. Then we consider the pulley diameter nearest to the requested value and the corresponding n. of teeth (see technical information on page 65).

Therefore  $Z_1 = 30$  teeth (with a pitch diameter of 76,4 mm).

#### **CALCULATION OF THE EFFECTIVE TENSION**

Since the drive power is known, F<sub>II</sub> can be calculated

$$F_u = \frac{19.1 \cdot 10^6 \cdot P}{d_1 \cdot n_1} = \frac{19.1 \cdot 10^6 \cdot 1.8}{76.4 \cdot 300} = 1500 \text{ N}$$

#### **DETERMINATION OF THE BELT WIDTH**

 $b = \frac{F_u \cdot C_s \cdot 10}{F_{p \text{ spec}} \cdot Z_m}$   $b = \frac{1500 \cdot 1,4 \cdot 10}{62 \cdot 12} = 28,2 \text{ mm}$   $F_u = \text{from before (1500 N)}$   $C_s = \text{from page 11 table 4, for low fluctuating load } C_s = 1,4$  = given that driver pulley has 30 teeth and n. of teeth in mesh  $= 15 \text{ but max } Z_m \text{ is 12, then } Z_m = 12$  = 300 RPM (given)  $F_{p \text{ spec}} = 62N / \text{ cm (refer page 64 at 300 RPM)}$ 

Since the next closest width is 30 mm: 30 RPP8 is choosen.

#### PRE-TENSIONING

 $F_p = 2 \cdot F_u$   $F_p = 3000 \text{ N}$ 

#### **CORD CHECK**

From page 64, RPP8 pitch 30 mm wide: max traction load 4750 N

max traction load > 
$$\frac{F_p}{2} + (F_u \cdot C_s)$$
  $\frac{F_p}{2} + (F_u \cdot C_s) = 1500 + 1500 \cdot 1,4$ 

4750 N > 3600 N selected belt is acceptable.

#### SPROCKET AND IDLER DIAMETER CHECK

Ensure that all selected pulley and idler diameters are greater than or equal the minimum values specified on page 65.

#### **ELONGATION**

$$\Delta I'_{00} = \frac{F_u \cdot 4}{\text{max traction load}} = \frac{1500 \cdot 4}{4750} = 1,26 \text{ mm/m}$$

In the dynamic situations you will have an elongation of 1,26 mm per meter of operating belt.

# **CONVEYOR BELT CALCULATION EXAMPLE (JOINED BELT)**

#### **MACHINE DATA**

C = 5.000 mm

 $d_1 = 100 \text{ mm}$ 

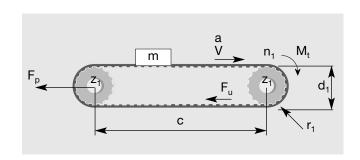
V = 0.5 m/s

 $a = 0.5 \text{ m/s}^2$ 

Guide in nylon

Q = 4500 N

low fluctuating load



#### **CALCULATION OF THE EFFECTIVE TENSION**

Since the mass is known,  $F_u$  can be calculated  $F_u = (m \cdot a) + (m \cdot g \cdot \mu)$ 

$$F_u = (m \cdot a) + (m \cdot g \cdot \mu)$$

value of  $\mu$  according to table 3 on

page 
$$11 = 0.35$$

$$F_u = (460 \cdot 0.5) + (460 \cdot 9.81 \cdot 0.35) = 1810 \text{ N}$$

$$m = Q/g = 4500 / 9,81 = 460 kg$$

#### **CHOICE OF BELT PITCH AND SPROCKETS**

According to the belt selection table n. 2 on page 10, considering the values of F (for joined belts enter double of calculated  $F_u$  in table 2), we select T 10. Then we consider the pulley diameter nearest to the requested value and the corresponding n. of teeth (see technical information page 35). Therefore  $Z_1 = 32$  teeth (with a pitch diameter of 101,86 mm).

#### **DETERMINATION OF THE BELT WIDTH**

$$b = \frac{F_u \cdot C_s \cdot 10}{F_{p \text{ spec}} \cdot Z_m}$$

= from before (1810 N)

= from page 11 table 4, for low fluctuating load C<sub>s</sub> = 1,4

= given that driver pulley has 32 teeth and n. of teeth in mesh

= 16 but max  $Z_m$  for joined belt is 6, hence,  $Z_m = 6$ 

$$b = \frac{1}{45 \cdot 6} = 93,85 \text{ mm}$$

= (Vp • 60.000) / (π • d<sub>1</sub>) = (0,5 • 60.000) / (π • 101,86) as d<sub>1</sub> = 101,86 from before = 94 RPM  $n_1 = (Vp \cdot 60.000) / (n \cdot u_1) - (0,0)$   $F_{p \text{ spec}} = 45 \text{ N} / \text{ cm (refer page 34, at 100 RPM)}$ 

Since the next closest width is 100 mm: 100 T10 is choosen.

#### **PRE-TENSIONING**

$$F_{p} = F_{u}$$
 so  $F_{p} = 1810 \text{ N}$ 

From page 34, T10 pitch 100 mm wide joined: max traction load 5415 N

max traction load  $> F_D + (F_U \cdot C_S)$ 

$$Fp + (F_u \cdot C_s) = 1810 + (1810 \cdot 1,4)$$

5415 N > 4344 N selected belt is acceptable.

#### SPROCKET AND IDLER DIAMETER CHECK

Checking technical data on page 35 for pulley and idlers, it can be seen that the drive has acceptable pulley diameters.

#### **ELONGATION**

$$\Delta I_{00}' = \frac{F_u \cdot 4}{\text{max traction load}} = \frac{1810 \cdot 4}{5415} = 1,33 \text{ mm/m}$$

In the dynamic situations you will have an elongation of 1,33 mm per meter of operating belt.

#### **CALCULATION PARAMETERS**

# **BELT PITCH SELECTION**

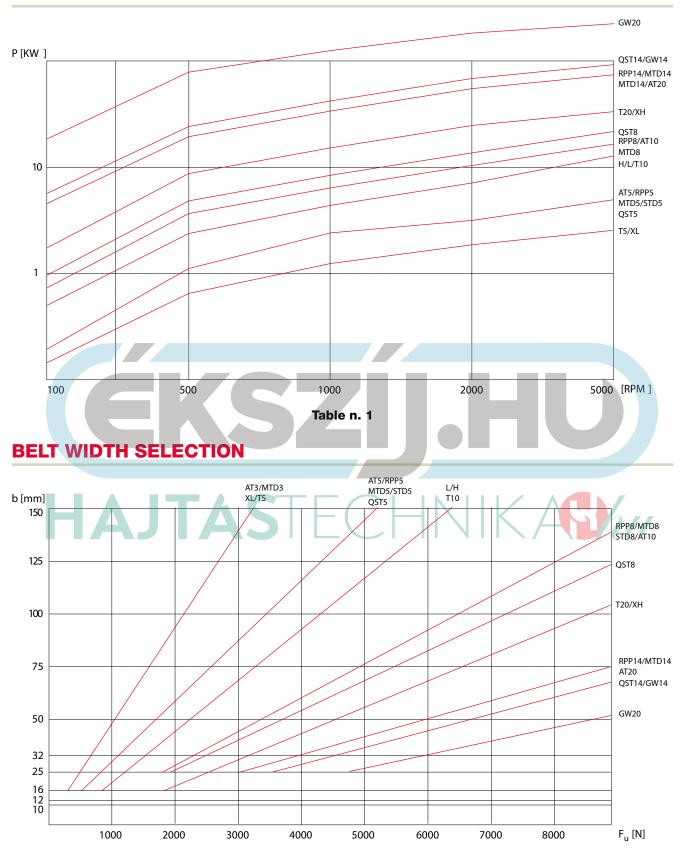


Table n. 2

Average values valid for standard steel cord. After belt selection, please check belt resistance on belt data page.

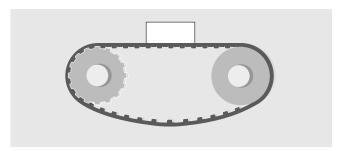
### **CALCULATION PARAMETERS**

| Table n. 3 - Friction coefficien   | t               |  |
|--|-----------------|--|
| Sliding friction on dry surface  |                 |  |
| Polyurethane / smooth steel  | $\mu = 0.5$     |  |
| Polyurethane / rough steel   | $\mu = 0.7$     |  |
| Polyurethane / abrasive steel  | $\mu = 0.9$     |  |
| Polyurethane NFT / smooth steel  | $\mu = 0.25$    |  |
| olyurethane NFT / rough steel  | $\mu = 0.35$    |  |
| olyurethane NFT / abrasive steel   | $\mu = 0.6$     |  |
| olyurethane / nylon  | $\mu = 0.35$    |  |
| olyurethane NFT / nylon  | $\mu = 0,15$    |  |
| Polyurethane / aluminium   | $\mu = 0.8$     |  |
| olyurethane NFT / aluminium  | $\mu = 0.45$    |  |
| Rolling friction on dry surface  |                 |  |
| Bearing  | $\mu = 0.015$   |  |
| Roller / PU Belt   | $\mu = 0.03 /$  | 0,06   |
| lush   | $\mu = 0,15$    |  |
| Table n. 4 - Safety factor   |                 |  |
| he choice of the Safety factor's, depends on the opera   | ating condition | ns.  |
| he following table shows the value to be used:   |                 |  |
| Steady Load  |                 | 1  |
| Shock Load   | Low             | 1,4  |
|  | Average         | 1,7  |
|  | High            | 2  |
| levators, hoists   |                 | 1,8  |
| ine shafts   |                 | 1,6  |
| aper machines:   |                 |  |
|  |                 |  |
|  |                 | 1,6  |
| villows, Jordan machines, pumps, slicers, grinders   |                 | 1,6<br>1,8   |
| villows, Jordan machines, pumps, slicers, grinders lachines for pottery and earthenware:   |                 | 1,8  |
| villows, Jordan machines, pumps, slicers, grinders  lachines for pottery and earthenware:  utters, granulators,  | JIK             | 1,8  |
| villows, Jordan machines, pumps, slicers, grinders  lachines for pottery and earthenware:  utters, granulators,  ulping machines   | 11K             | 1,8<br>1,7<br>2,0  |
| villows, Jordan machines, pumps, slicers, grinders  Machines for pottery and earthenware:  eutters, granulators,  oulping machines  aundry machines: general   | \\              | 1,8<br>1,7<br>2,0<br>1,6   |
| villows, Jordan machines, pumps, slicers, grinders  lachines for pottery and earthenware:  utters, granulators,  ulping machines  aundry machines: general  extractors, washers  | 11K             | 1,8<br>1,7<br>2,0<br>1,6<br>1,8  |
| villows, Jordan machines, pumps, slicers, grinders  lachines for pottery and earthenware:  utters, granulators,  ulping machines  aundry machines: general  xtractors, washers  lachines for rubber processing   | 1K              | 1,8<br>1,7<br>2,0<br>1,6   |
| villows, Jordan machines, pumps, slicers, grinders lachines for pottery and earthenware: utters, granulators, ulping machines aundry machines: general extractors, washers lachines for rubber processing loodworking machines:  | WK.             | 1,8<br>1,7<br>2,0<br>1,6<br>1,8<br>1,8   |
| villows, Jordan machines, pumps, slicers, grinders  Machines for pottery and earthenware:  utters, granulators, ulping machines aundry machines: general xtractors, washers  Machines for rubber processing Woodworking machines: athes, band saws, cutters,   | WK.             | 1,8<br>1,7<br>2,0<br>1,6<br>1,8<br>1,8   |
| villows, Jordan machines, pumps, slicers, grinders  lachines for pottery and earthenware:  utters, granulators, ulping machines aundry machines: general extractors, washers lachines for rubber processing loodworking machines: ethes, band saws, cutters, ircular saws, planers, jointer  |                 | 1,8<br>1,7<br>2,0<br>1,6<br>1,8<br>1,8   |
| illows, Jordan machines, pumps, slicers, grinders lachines for pottery and earthenware: utters, granulators, ulping machines aundry machines: general extractors, washers lachines for rubber processing loodworking machines: thes, band saws, cutters, rcular saws, planers, jointer rinting machinery:  | WK.             | 1,8<br>1,7<br>2,0<br>1,6<br>1,8<br>1,8<br>1,7                                  |
| illows, Jordan machines, pumps, slicers, grinders lachines for pottery and earthenware: utters, granulators, ulping machines aundry machines: general extractors, washers lachines for rubber processing loodworking machines: uthes, band saws, cutters, ircular saws, planers, jointer rinting machinery: otary, newspaper, linotype, cutters, folders, magazine   | WK.             | 1,8<br>1,7<br>2,0<br>1,6<br>1,8<br>1,8   |
| villows, Jordan machines, pumps, slicers, grinders  Machines for pottery and earthenware:  utters, granulators, ulping machines  aundry machines: general extractors, washers  Machines for rubber processing  Voodworking machines: athes, band saws, cutters, ircular saws, planers, jointer  Printing machinery: otary, newspaper, linotype, cutters, folders, magazine extile machines:  | WK.             | 1,8<br>1,7<br>2,0<br>1,6<br>1,8<br>1,8<br>1,7<br>1,7                           |
| villows, Jordan machines, pumps, slicers, grinders  Machines for pottery and earthenware:  utters, granulators,  ulping machines  aundry machines: general  xtractors, washers  Machines for rubber processing  Voodworking machines:  athes, band saws, cutters,  ircular saws, planers, jointer  Printing machinery:  otary, newspaper, linotype, cutters, folders, magazine  fextile machines:  varping machines, winders,  |                 | 1,8 1,7 2,0 1,6 1,8 1,8 1,7 1,7 1,7  |
| villows, Jordan machines, pumps, slicers, grinders  lachines for pottery and earthenware:  utters, granulators, ulping machines aundry machines: general xtractors, washers lachines for rubber processing loodworking machines: athes, band saws, cutters, ircular saws, planers, jointer lotary, newspaper, linotype, cutters, folders, magazine lextile machines: varping machines, winders, pinners, twisting frames, looms  | WK.             | 1,8<br>1,7<br>2,0<br>1,6<br>1,8<br>1,8<br>1,7<br>1,7                           |
| lachines for pottery and earthenware: lutters, granulators, lulping machines: general extractors, washers lachines for rubber processing loodworking machines: lithes, band saws, cutters, litrcular saws, planers, jointer rinting machinery: lotary, newspaper, linotype, cutters, folders, magazine extile machines: lachines tools: drilling machines, lathes, lachines tools: drilling machines, lathes,  |                 | 1,8 1,7 2,0 1,6 1,8 1,8 1,7 1,7 1,6 1,7  |
| dillows, Jordan machines, pumps, slicers, grinders dachines for pottery and earthenware: utters, granulators, ulping machines aundry machines: general extractors, washers dachines for rubber processing foodworking machines: uthes, band saws, cutters, fircular saws, planers, jointer frinting machinery: parry, newspaper, linotype, cutters, folders, magazine fextile machines: frarping machines, winders, prinners, twisting frames, looms flachines tools: drilling machines, lathes, fead cutting machines, gears cutters, boring machines   |                 | 1,8 1,7 2,0 1,6 1,8 1,8 1,7 1,7 1,6 1,7 1,6                                    |
| villows, Jordan machines, pumps, slicers, grinders  lachines for pottery and earthenware:  utters, granulators,  ulping machines  aundry machines: general  extractors, washers  lachines for rubber processing  loodworking machines:  ethes, band saws, cutters,  eircular saws, planers, jointer  erinting machinery:  etary, newspaper, linotype, cutters, folders, magazine  extile machines:  exarping machines, winders,  pinners, twisting frames, looms  lachines tools: drilling machines, lathes,  read cutting machines, gears cutters, boring machines  millers, planers,   |                 | 1,8 1,7 2,0 1,6 1,8 1,8 1,7 1,7 1,6 1,7 1,6 1,7 1,8                            |
| dillows, Jordan machines, pumps, slicers, grinders lachines for pottery and earthenware: lutters, granulators, ulping machines aundry machines: general extractors, washers lachines for rubber processing loodworking machines: lithes, band saws, cutters, lircular saws, planers, jointer lirinting machinery: lotary, newspaper, linotype, cutters, folders, magazine lextile machines: lachines tools: drilling machines, lathes, lead cutting machines, gears cutters, boring machines millers, planers, rinding machines  |                 | 1,8 1,7 2,0 1,6 1,8 1,8 1,7 1,7 1,6 1,7 1,6                                    |
| lachines for pottery and earthenware:  utters, granulators, ulping machines: general extractors, washers lachines for rubber processing loodworking machines: uthes, band saws, cutters, ircular saws, planers, jointer rinting machinery: utary, newspaper, linotype, cutters, folders, magazine extile machines: urarping machines, winders, uninners, twisting frames, looms lachines tools: drilling machines, lathes, ead cutting machines, gears cutters, boring machines unillers, planers, rinding machines conveyors:   |                 | 1,8  1,7  2,0  1,6  1,8  1,7  1,7  1,6  1,7  1,8  1,6  1,7  1,7                |
| villows, Jordan machines, pumps, slicers, grinders  lachines for pottery and earthenware:  utters, granulators, ulping machines aundry machines: general xtractors, washers  lachines for rubber processing  loodworking machines: athes, band saws, cutters, ircular saws, planers, jointer rinting machinery: otary, newspaper, linotype, cutters, folders, magazine extile machines: varping machines, winders, pinners, twisting frames, looms  lachines tools: drilling machines, lathes, read cutting machines, gears cutters, boring machines millers, planers, rinding machines  conveyors: oists, light package   |                 | 1,8 1,7 2,0 1,6 1,8 1,7 1,7 1,6 1,7 1,6 1,7 1,8 1,6 1,7 1,7 1,3                |
| willows, Jordan machines, pumps, slicers, grinders  Machines for pottery and earthenware:  Eutters, granulators,  Soulping machines  Laundry machines: general  Extractors, washers  Machines for rubber processing  Woodworking machines:  Eathes, band saws, cutters,  Eircular saws, planers, jointer  Printing machinery:  Evatry, newspaper, linotype, cutters, folders, magazine  Textile machines:  Evarping machines, winders,  Expiring machines, winders,  Expiring machines, dears cutters, boring machines  Evaluated cutting machines, gears cutters, boring machines  Expirinding machines  Expirinding machines  Expiring mach |                 | 1,8 1,7 2,0 1,6 1,8 1,8 1,7 1,7 1,6 1,7 1,8 1,6 1,7 1,7 1,8                    |
| willows, Jordan machines, pumps, slicers, grinders  Machines for pottery and earthenware:  cutters, granulators, pulping machines  Laundry machines: general extractors, washers  Machines for rubber processing  Moodworking machines:  athes, band saws, cutters, circular saws, planers, jointer  Printing machinery: otary, newspaper, linotype, cutters, folders, magazine  Textile machines: varping machines, winders, spinners, twisting frames, looms  Machines tools: drilling machines, lathes, read cutting machines, gears cutters, boring machines millers, planers, grinding machines  Conveyors: noists, light package oven screw fleight apron bucket, elevator   |                 | 1,8  1,7  2,0  1,6  1,8  1,7  1,7  1,6  1,7  1,8  1,6  1,7  1,7  1,8  1,8  1,8 |
| agitators, calenders, driers, winding frames, willows, Jordan machines, pumps, slicers, grinders Machines for pottery and earthenware: cutters, granulators, culping machines Laundry machines: general extractors, washers Machines for rubber processing Woodworking machines: athes, band saws, cutters, circular saws, planers, jointer Printing machinery: rotary, newspaper, linotype, cutters, folders, magazine Textile machines: warping machines, winders, spinners, twisting frames, looms Machines tools: drilling machines, lathes, tread cutting machines, gears cutters, boring machines millers, planers, grinding machines Conveyors: noists, light package oven screw fleight apron bucket, elevator screw Brick machinery   |                 | 1,8 1,7 2,0 1,6 1,8 1,8 1,7 1,7 1,6 1,7 1,8 1,6 1,7 1,7 1,8                    |

#### **BELT INSTALLATION**

A major difficulty installing transmission belt is to achieve correct belt tension. Lifetime of support bearings and transmission belts and therefore reliability of the complete system largely depends on an optimally adjusted belt tension. Pretension is the force needed to put tension into the system to avoid the belt jumping on the pulleys as in the example below:

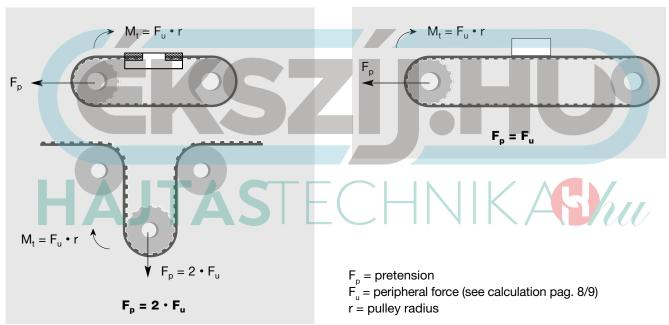
#### Not correct belt installation



For a correct system installation, all applications with Megalinear belt can be summarised according following two sketches:

#### 1) Linear and omega linear motion belt

#### 2) Conveyor belt



#### **PROCEDURE TO MEASURE**

The procedure to measure the tension of the belt is to use a Belt Tension Gauging Equipement. This device consists of a small sensing head which is held across the belt to be measured. The belt is then tapped to induce the belt to vibrate at its natural frequency. The vibrations are detected and the frequency of vibration is then displayed on the measuring unit. The relation between belt static tension (T<sub>c</sub>) and frequency of vibration (f) may be calculated using the following formula:



$$f = \frac{1}{2t} \cdot \sqrt{\frac{T_s}{m}}$$
 or  $T_s = 4 \cdot m \cdot t^2 \cdot f^2$ 

Where:

 $T_s$  = static tension (N) f = Frequency of vibration in Hertz (Hz)

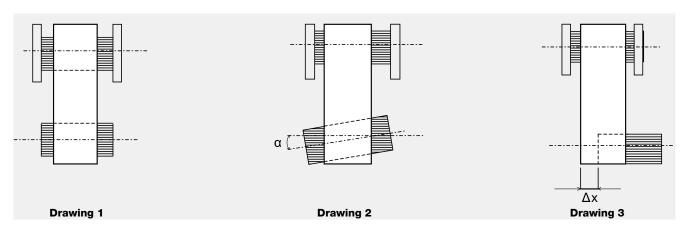
m = Belt mass per unit length (kg/m) t = Free belt span length in meters (m)

#### **BELT INSTALLATION**

For a correct system functioning and to increase belt life, it is necessary a correct pulley installation: pulleys has to be parallel and aligned as shown in drawing 1 (correct configuration).

If pulleys are not parallel as in drawing 2, belt could fall during functioning and this can provoke damages to complete equipment.

To grant a correct belt running,  $\alpha$  and  $\Delta x$  must be as smaller as possible. For more information, please contact our technical staff.

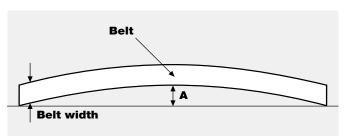


In omega application to grant good mesh between pulley and teeth and to respect belt flexibility avoiding excessive stress on cords, distance d (as drawing 4) has to be:

d = 4 · belt width Suggested angle 120°



Moreover for a good drive work, it is suggested to check belt straigthness as follows:



| Belt width    | Testing belt length | Maximum suggested bending (A) |
|---------------|---------------------|-------------------------------|
| Till to 20 mm | 1 m                 | 3 mm                          |
| Over 20 mm    | 2 m                 | 4 mm                          |

#### **MEGALINEAR MTD3 OPEN-END**

#### **BELT CHARACTERISTICS**

| STANDARD WIDTHS (mm) | 10 | 20 | 25 | 50  |
|----------------------|----|----|----|-----|
| Weight (gr/m)        | 20 | 45 | 60 | 115 |

Standard compound: white Polyurethane

thermoplastic 92 ShA

Standard back cover: **none**Standard tooth cover: **none** 

Standard cords: S and Z torsion zinked steel

Standard width tolerance: +/- 0,3 mm
Standard thickness: 2,2 +/- 0,15 mm
Standard length tolerance: +/- 0,5 mm/m

Standard roll length: 100 m

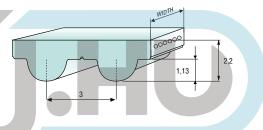
Belt options on request with minimum quantity:

Nylon fabric back Nylon fabric teeth Antistatic nylon fabric Transparent FDA compound

Different back coating materials see page 120



TOOTH PROFILE ACCORDING ISO 13050



# TOOTH RESISTANCE

| RPM (1/min)                | 0  | 20 | 40 | 60 | 80 | 100 | 200 | 300 | 400 | 500 | 750 | 1000 | 1500 | 2000 | 3000 | 4000 | 5000 | 8000 |
|----------------------------|----|----|----|----|----|-----|-----|-----|-----|-----|-----|------|------|------|------|------|------|------|
| F <sub>p spec</sub> (N/cm) | 23 | 23 | 22 | 22 | 22 | 22  | 21  | 20  | 20  | 19  | 18  | 17   | 16   | 15   | 13   | 12   | 11   | 9    |

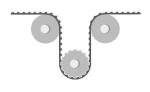
Minimum suggested number of teeth in clamp for linear movement: 7

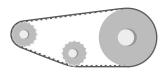
|       | Belt width (mm)          | 10      | 20       | 25   | 50   |
|-------|--------------------------|---------|----------|------|------|
| Steel | Max Traction Load (N)    | 410     | 820      | 1065 | 2170 |
|       | Breaking Strength (N)    | 1640    | 3280     | 4260 | 8690 |
|       | Elongation at MTL (mm/m) | 4       | 4        | 4    | 4    |
|       |                          | Average | e values |      |      |

#### **MEGALINEAR MTD3 OPEN-END**

#### **FLEXION RESISTANCE**








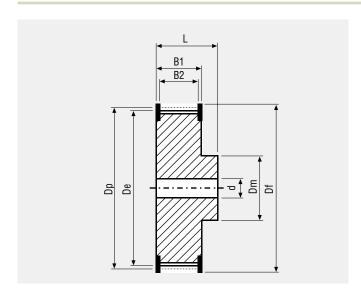
|                      | Z <sub>min</sub> | Z <sub>min</sub> | Idler min dia (mm) | Z <sub>min</sub> | Idler min dia (mm) |
|----------------------|------------------|------------------|--------------------|------------------|--------------------|
| Standard steel cords | 20               | 20               | 30                 | 20               | 30                 |

#### **JOINED BELT INFORMATION**

- Minimum splice length 900 mm
- Traction and tooth resistances = 50% less than open-end
- Joined belt can be used only in conveyor systems
- Rolls with NFT and NFB can be joined too
- Minimum diameters according above table
- For coated belts, minimum diameters on page 120



# HAJTASTEC



| N°<br>Teeth | Dp    | De    | N°<br>Teeth | Dp    | De    |
|-------------|-------|-------|-------------|-------|-------|
| 20          | 19,10 | 18,34 | 32          | 30,56 | 29,80 |
| 21          | 20,05 | 19,29 | 36          | 34,38 | 33,62 |
| 22          | 21,01 | 20,25 | 40          | 38,20 | 37,44 |
| 24          | 22,92 | 22,16 | 44          | 42,02 | 41,25 |
| 26          | 24,83 | 24,07 | 48          | 45,84 | 45,07 |
| 28          | 26,74 | 25,98 | 60          | 57,30 | 56,53 |
| 30          | 28,65 | 27,89 | 72          | 68,75 | 67,99 |

#### **MEGALINEAR MTD5 OPEN-END**

#### **BELT CHARACTERISTICS**

| STANDARD WIDTHS (mm) | 10 | 15 | 25 | 50  |
|----------------------|----|----|----|-----|
| Weight (gr/m)        | 35 | 50 | 80 | 165 |

Standard compound: white Polyurethane

thermoplastic 92 ShA

Standard back cover: **none**Standard tooth cover: **none** 

Standard cords: S and Z torsion zinked steel

Standard width tolerance: +/- 0,5 mm
Standard thickness: 3,6 +/- 0,2 mm
Standard length tolerance: +/- 0,8 mm/m

Standard roll length: 100 m

Belt options on request with minimum quantity:

Nylon fabric back Nylon fabric teeth Antistatic nylon fabric

Cleats

Different back coating materials see page 120



TOOTH PROFILE ACCORDING ISO 13050

# TOOTH RESISTANCE ASTECHNIKASIMU

| RPM (1/min)               | 0  | 20 | 40 | 60 | 80 | 100 | 200 | 300 | 400 | 500 | 750 | 1000 | 1500 | 2000 | 3000 | 4000 | 5000 | 8000 |
|---------------------------|----|----|----|----|----|-----|-----|-----|-----|-----|-----|------|------|------|------|------|------|------|
| F <sub>nence</sub> (N/cm) | 34 | 34 | 33 | 33 | 33 | 32  | 31  | 30  | 29  | 28  | 26  | 25   | 23   | 21   | 19   | 17   | 16   | 13   |

Minimum suggested number of teeth in clamp for linear movement: 7

### **TRACTION RESISTANCE**

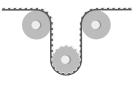
|           | Belt width (mm)          | 10   | 15   | 25   | 50    |
|-----------|--------------------------|------|------|------|-------|
| Steel     | Max Traction Load (N)    | 670  | 1005 | 1805 | 3750  |
|           | Breaking Strength (N)    | 2680 | 4020 | 7235 | 15005 |
|           | Elongation at MTL (mm/m) | 4    | 4    | 4    | 4     |
| Kevlar    | Max Traction Load (N)    | 820  | 1235 | 2225 | 4615  |
|           | Breaking Strength (N)    | 3295 | 4945 | 8900 | 18465 |
|           | Elongation at MTL (mm/m) | 8    | 8    | 8    | 8     |
| Stainless | Max Traction Load (N)    | 590  | 885  | 1590 | -     |
|           | Breaking Strength (N)    | 2360 | 3540 | 6370 | -     |
|           | Elongation at MTL (mm/m) | 3,8  | 3,8  | 3,8  | _     |
|           |                          |      |      |      |       |

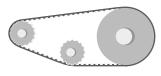
Average values

#### **MEGALINEAR MTD5 OPEN-END**

#### **FLEXION RESISTANCE**







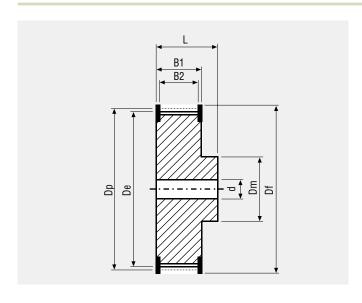
|                       | Z <sub>min</sub> | Z <sub>min</sub> | Idler min dia (mm) | Z <sub>min</sub> | Idler min dia (mm) |
|-----------------------|------------------|------------------|--------------------|------------------|--------------------|
| Standard steel cords  | 16               | 16               | 50                 | 16               | 25                 |
| Kevlar cords          | 16               | 16               | 50                 | 16               | 25                 |
| Stainless steel cords | 18               | 20               | 65                 | 18               | 65                 |

#### JOINED BELT INFORMATION

- Minimum splice length 900 mm
- Traction and tooth resistances = 50% less than open-end
- Joined belt can be used only in conveyor systems
- Rolls with NFT, NFB, AVAFC and APL can be joined too
- Minimum diameters according above table
- For coated belts, minimum diameters on page 120



# HAJTASTEC



| N°<br>Teeth | Dp    | De    | N°<br>Teeth | Dp     | De     |
|-------------|-------|-------|-------------|--------|--------|
| 16          | 25,46 | 24,32 | 30          | 47,75  | 46,60  |
| 18          | 28,65 | 27,50 | 32          | 50,93  | 49,79  |
| 20          | 31,83 | 30,69 | 36          | 57,30  | 56,15  |
| 21          | 33,42 | 32,28 | 40          | 63,66  | 62,52  |
| 22          | 35,01 | 33,87 | 44          | 70,03  | 68,89  |
| 24          | 38,20 | 37,05 | 48          | 76,39  | 75,25  |
| 26          | 41,38 | 40,24 | 60          | 95,49  | 94,35  |
| 28          | 44,56 | 43,42 | 72          | 114,59 | 113,45 |
|             |       |       |             |        |        |

#### **MEGALINEAR MTD8 OPEN-END**

#### **BELT CHARACTERISTICS**

| STANDARD WIDTHS (mm) | 10 | 15 | 20  | 30  | 50  | 85  | 100 |
|----------------------|----|----|-----|-----|-----|-----|-----|
| Weight (gr/m)        | 65 | 85 | 120 | 185 | 325 | 530 | 650 |

Standard compound: white Polyurethane

thermoplastic 92 ShA

Standard back cover: **none**Standard tooth cover: **none** 

Standard cords: S and Z torsion zinked steel

Standard width tolerance: +/- 0,5 mm
Standard thickness: 5,6 +/- 0,3 mm
Standard length tolerance: +/- 0,8 mm/m

Standard roll length: 100 m

Belt options on request with minimum quantity:

Nylon fabric back Nylon fabric teeth Antistatic nylon fabric Transparent FDA compound


AVAFC 60/70/85 ShA

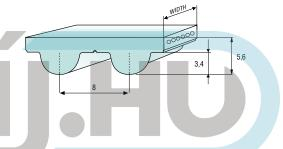
APL

Fishbone Ribbed Cleats


Different back coating materials see page 120

TOOTH PROFILE ACCORDING ISO 13050





### **TOOTH RESISTANCE**



Minimum suggested number of teeth in clamp for linear movement: 7

#### TRACTION RESISTANCE

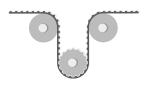
|               | Belt width (mm)          | 10   | 15   | 20    | 30    | 50    | 85    | 100   |
|---------------|--------------------------|------|------|-------|-------|-------|-------|-------|
| HP = Standard | Max Traction Load (N)    | 1425 | 2135 | 3085  | 4750  | 8075  | 14750 | 17500 |
|               | Breaking Strength (N)    | 5700 | 8550 | 12350 | 19000 | 32300 | 56050 | 66500 |
|               | Elongation at MTL (mm/m) | 4    | 4    | 4     | 4     | 4     | 4     | 4     |
| Kevlar        | Max Traction Load (N)    | 785  | 1175 | 1570  | 2615  | 4450  | 8130  | 9645  |
|               | Breaking Strength (N)    | 3140 | 4710 | 6285  | 10475 | 17805 | 30900 | 36665 |
|               | Elongation at MTL (mm/m) | 8    | 8    | 8     | 8     | 8     | 8     | 8     |
| HF            | Max Traction Load (N)    | 840  | 1365 | 1890  | 2940  | 5040  | 9170  | 10830 |
|               | Breaking Strength (N)    | 3360 | 5460 | 7560  | 11760 | 20160 | 34860 | 41160 |
|               | Elongation at MTL (mm/m) | 5    | 5    | 5     | 5     | 5     | 5     | 5     |
| Stainless     | Max Traction Load (N)    | 1190 | 1785 | 2580  | 3970  | 6745  | -     | -     |
|               | Breaking Strength (N)    | 4765 | 7145 | 10320 | 15880 | 26995 | -     | -     |
|               | Elongation at MTL (mm/m) | 3,8  | 3,8  | 3,8   | 3,8   | 3,8   | -     | -     |

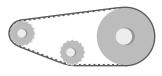
Average values

#### **MEGALINEAR MTD8 OPEN-END**

#### **FLEXION RESISTANCE**







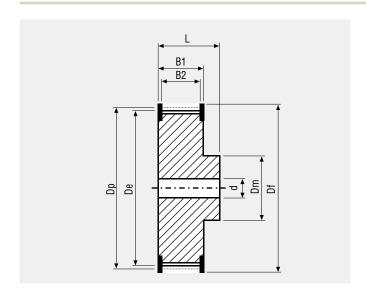
|                        | Z <sub>min</sub> | Z <sub>min</sub> | Idler min dia (mm) | Z <sub>min</sub> | Idler min dia (mm) |
|------------------------|------------------|------------------|--------------------|------------------|--------------------|
| HP = Standard          | 20               | 22               | 100                | 20               | 50                 |
| Kevlar cords           | 20               | 22               | 100                | 20               | 50                 |
| High Flexibility cords | 20               | 20               | 80                 | 20               | 40                 |
| Stainless steel cords  | 24               | 28               | 110                | 24               | 80                 |

### **JOINED BELT INFORMATION**

- Minimum splice length 900 mm
- Traction and tooth resistances = 50% less than open-end
- Joined belt can be used only in conveyor systems
- Rolls with NFT, NFB, AVAFC and APL can be joined too
- Minimum diameters according above table
- For coated belts, minimum diameters on page 120







| N°<br>Teeth | Dp     | De     | N°<br>Teeth | Dp     | De     |
|-------------|--------|--------|-------------|--------|--------|
| 20          | 50,95  | 49,58  | 44          | 112,05 | 110,67 |
| 22          | 56,02  | 54,65  | 48          | 122,23 | 120,86 |
| 24          | 61,12  | 59,75  | 56          | 142,60 | 141,23 |
| 26          | 66,21  | 64,84  | 64          | 162,97 | 161,60 |
| 28          | 71,30  | 70,08  | 72          | 183,35 | 181,97 |
| 30          | 76,39  | 75,13  | 80          | 203,72 | 202,35 |
| 32          | 81,49  | 80,16  | 90          | 229,18 | 227,81 |
| 34          | 86,58  | 85,22  | 112         | 285,21 | 283,83 |
| 36          | 91,67  | 90,30  | 144         | 366,69 | 365,32 |
| 38          | 96,77  | 95,39  | 168         | 427,81 | 426,44 |
| 40          | 101,86 | 100,49 | 192         | 488,92 | 487,55 |
|             |        |        |             |        |        |

#### **MEGALINEAR MTD14 OPEN-END**

### **BELT CHARACTERISTICS**

| STANDARD WIDTHS (mm) | 25  | 40  | 55  | 85  | 100  | 115  |
|----------------------|-----|-----|-----|-----|------|------|
| Weight (gr/m)        | 260 | 400 | 555 | 850 | 1000 | 1150 |

Standard compound: white Polyurethane

thermoplastic 92 ShA

Standard back cover: **none**Standard tooth cover: **none** 

Standard cords: S and Z torsion zinked steel

Standard width tolerance: +/- 1 mm

Standard thickness: 10 +/- 0,45 mm Standard length tolerance: +/- 0,8 mm/m

Standard roll length: 100 m

Belt options on request with minimum quantity:

Nylon fabric back Nylon fabric teeth Antistatic nylon fabric Transparent FDA compound

AVAFC 60/70/85 ShA

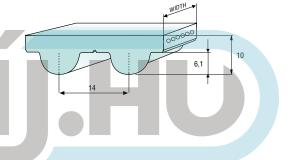
APL

Fishbone Ribbed Cleats

Different back coating materials see page 120

TOOTH PROFILE ACCORDING ISO 13050





# HAJTASTECHNIKAShu

#### **TOOTH RESISTANCE**

| RPM (1/min)                | 0   | 20  | 40  | 60  | 80  | 100 | 200 | 300 | 400 | 500 | 750 | 1000 | 1500 | 2000 | 3000 | 4000 | 5000 |
|----------------------------|-----|-----|-----|-----|-----|-----|-----|-----|-----|-----|-----|------|------|------|------|------|------|
| F <sub>p spec</sub> (N/cm) | 115 | 113 | 111 | 109 | 108 | 106 | 99  | 93  | 88  | 84  | 76  | 69   | 60   | 52   | 46   | 34   | 28   |

Minimum suggested number of teeth in clamp for linear movement: 7

#### TRACTION RESISTANCE

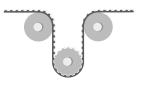
|        | Belt width (mm)          | 25    | 40    | 55    | 85    | 100   | 115    |
|--------|--------------------------|-------|-------|-------|-------|-------|--------|
| Steel  | Max Traction Load (N)    | 5190  | 8650  | 12745 | 20485 | 24580 | 30150  |
|        | Breaking Strength (N)    | 20760 | 34600 | 48440 | 77850 | 93420 | 105530 |
|        | Elongation at MTL (mm/m) | 4     | 4     | 4     | 4     | 4     | 4      |
| Kevlar | Max Traction Load (N)    | 5045  | 8410  | 12400 | 19930 | 23915 | 29330  |
|        | Breaking Strength (N)    | 20195 | 33655 | 47120 | 75730 | 90875 | 102660 |
|        | Elongation at MTL (mm/m) | 8     | 8     | 8     | 8     | 8     | 8      |

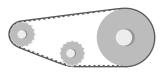
Average values

#### **MEGALINEAR MTD14 OPEN-END**

#### **FLEXION RESISTANCE**







|                      | Z <sub>min</sub> | Z <sub>min</sub> | Idler min dia (mm) | Z <sub>min</sub> | Idler min dia (mm) |
|----------------------|------------------|------------------|--------------------|------------------|--------------------|
| Standard steel cords | 26               | 28               | 180                | 26               | 120                |
| Kevlar cords         | 26               | 28               | 180                | 26               | 120                |

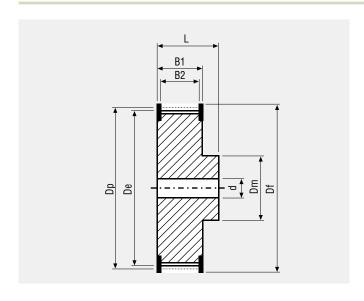
#### JOINED BELT INFORMATION

- Minimum splice length 900 mm
- Traction and tooth resistances = 50% less than open-end
- · Joined belt can be used only in conveyor systems
- Rolls with NFT, NFB, AVAFC and APL can be joined too
- Minimum diameters according above table
- For coated belts, minimum diameters on page 120



# **HAJTAS**T

#### **PULLEYS** (for more details please see our pulleys catalogue)



| N°<br>Teeth | Dp     | De     | N°<br>Teeth | Dp     | De     |
|-------------|--------|--------|-------------|--------|--------|
| 26          | 115,92 | 113,13 | 56          | 249,55 | 246,76 |
| 28          | 124,78 | 121,98 | 64          | 285,21 | 282,41 |
| 29          | 129,23 | 126,44 | 72          | 320,86 | 318,06 |
| 30          | 133,69 | 130,90 | 80          | 356,51 | 353,71 |
| 32          | 142,60 | 139,81 | 90          | 401,07 | 398,28 |
| 34          | 151,51 | 148,72 | 112         | 499,11 | 496,32 |
| 36          | 160,43 | 157,68 | 144         | 641,71 | 638,92 |
| 38          | 169,34 | 166,60 | 168         | 748,66 | 745,87 |
| 40          | 178,25 | 175,49 | 192         | 855,62 | 852,82 |
| 44          | 196,08 | 193,28 | 216         | 962,57 | 959,76 |
| 48          | 213,90 | 211,11 |             |        |        |

#### **MEGALINEAR RPP5 OPEN-END**

#### **BELT CHARACTERISTICS**

| STANDARD WIDTHS (mm) | 10 | 15 | 25  | 30  | 50  | 75  |
|----------------------|----|----|-----|-----|-----|-----|
| Weight (gr/m)        | 40 | 60 | 100 | 120 | 195 | 292 |

Standard compound: white Polyurethane

thermoplastic 92 ShA

Standard back cover: none

Standard tooth cover: nylon fabric (NFT)

Standard cords: S and Z torsion zinked steel

Standard width tolerance: +/- 0,5 mm
Standard thickness: 3,8 +/- 0,2 mm
Standard length tolerance: +/- 0,8 mm/m
HP cord length tolerance: +0/- 0,8 mm/m

Standard roll length: 100 m


Belt options on request with minimum quantity:

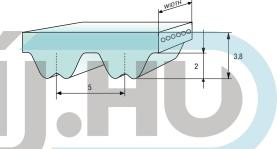
Nylon fabric back Antistatic nylon fabric AVAFC 60/70/85 ShA

APL Cleats

Different back coating materials see page 120

TOOTH PROFILE ACCORDING ISO 13050





# **TOOTH RESISTANCE**

|             |    |    |    |    |    |     |     |     |     |     |     |      |      |      | -    | 100  |      |      |
|-------------|----|----|----|----|----|-----|-----|-----|-----|-----|-----|------|------|------|------|------|------|------|
| RPM (1/min) | 0  | 20 | 40 | 60 | 80 | 100 | 200 | 300 | 400 | 500 | 750 | 1000 | 1500 | 2000 | 3000 | 4000 | 5000 | 8000 |
| F (N/cm)    | 37 | 36 | 36 | 36 | 35 | 35  | 33  | 32  | 30  | 30  | 27  | 26   | 24   | 23   | 21   | 19   | 18   | 15   |

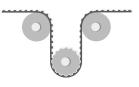
Minimum suggested number of teeth in clamp for linear movement: 7 - HP cords minimum suggested number of teeth in clamp 10


|           | Belt width (mm)          | 10   | 15   | 25   | 30    | 50    | 75    |
|-----------|--------------------------|------|------|------|-------|-------|-------|
| Steel     | Max Traction Load (N)    | 670  | 1005 | 1805 | 2210  | 3750  | 6065  |
|           | Breaking Strength (N)    | 2680 | 4020 | 7235 | 8840  | 15005 | 23045 |
|           | Elongation at MTL (mm/m) | 4    | 4    | 4    | 4     | 4     | 4     |
| Kevlar    | Max Traction Load (N)    | 665  | 995  | 1795 | 2190  | 3720  | -     |
|           | Breaking Strength (N)    | 2660 | 3990 | 7180 | 8775  | 14895 | -     |
|           | Elongation at MTL (mm/m) | 8    | 8    | 8    | 8     | 8     | -     |
| Stainless | Max Traction Load (N)    | 590  | 885  | 1590 | -     | -     | -     |
|           | Breaking Strength (N)    | 2360 | 3540 | 6370 | -     | -     | -     |
|           | Elongation at MTL (mm/m) | 3,8  | 3,8  | 3,8  | -     | -     | -     |
| HP        | Max Traction Load (N)    | 840  | 1365 | 2415 | 2940  | 5040  | 8065  |
|           | Breaking Strength (N)    | 3360 | 5460 | 9660 | 11760 | 20160 | 30660 |
|           | Elongation at MTL (mm/m) | 4    | 4    | 4    | 4     | 4     | 4     |

#### **MEGALINEAR RPP5 OPEN-END**

#### **FLEXION RESISTANCE**








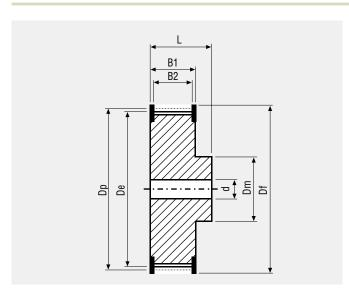
|                       | Z <sub>min</sub> | Z <sub>min</sub> | Idler min dia (mm) | Z <sub>min</sub> | Idler min dia (mm) |
|-----------------------|------------------|------------------|--------------------|------------------|--------------------|
| Standard steel cords  | 15               | 16               | 60                 | 15               | 20                 |
| Kevlar cords          | 15               | 16               | 60                 | 15               | 20                 |
| Stainless steel cords | 18               | 18               | 65                 | 18               | 65                 |
| High power cords      | 20               | 22               | 60                 | 20               | 40                 |

#### **JOINED BELT INFORMATION**

- Minimum splice length 900 mm
- Traction and tooth resistances = 50% less than open-end
- Joined belt can be used only in conveyor systems
- Rolls with NFT, NFB, AVAFC and APL can be joined too
- Minimum diameters according above table
- For coated belts, minimum diameters on page 120

**HAJTAS**T





| N°<br>Teeth | Dp    | De    | N<br>Tee |
|-------------|-------|-------|----------|
| 15          | 23,87 | 22,73 | 30       |
| 16          | 25,46 | 24,32 | 32       |
| 18          | 28,65 | 27,50 | 36       |
| 20          | 31,83 | 30,69 | 40       |
| 21          | 33,42 | 32,28 | 4        |
| 22          | 35,01 | 33,87 | 48       |
| 24          | 38,20 | 37,05 | 60       |
| 26          | 41,38 | 40,24 | 72       |
| 28          | 44,56 | 43,42 |          |
|             |       |       |          |

| N°<br>Teeth | Dp     | De     |
|-------------|--------|--------|
| 30          | 47,75  | 46,60  |
| 32          | 50,93  | 49,79  |
| 36          | 57,30  | 56,15  |
| 40          | 63,66  | 62,52  |
| 44          | 70,03  | 68,89  |
| 48          | 76,39  | 75,25  |
| 60          | 95,49  | 94,35  |
| 72          | 114,59 | 113,45 |
|             |        |        |

#### **MEGALINEAR RPP8 OPEN-END**

#### **BELT CHARACTERISTICS**

| STANDARD WIDTHS (mm) | 10 | 15  | 20  | 30  | 50  | 85  | 100 |
|----------------------|----|-----|-----|-----|-----|-----|-----|
| Weight (gr/m)        | 65 | 100 | 130 | 195 | 330 | 560 | 655 |

Standard compound: white Polyurethane

thermoplastic 92 ShA

Standard back cover: **none** 

Standard tooth cover: nylon fabric (NFT)

Standard cords: S and Z torsion zinked steel

Standard width tolerance: +/- 0,5 mm
Standard thickness: 5,4 +/- 0,3 mm
Standard length tolerance: +/- 0,8 mm/m
HP cord length tolerance: +0/- 0,8 mm/m

Standard roll length: 100 m


Belt options on request with minimum quantity:

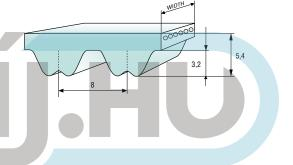
Nylon fabric back Antistatic nylon fabric AVAFC 60/70/85 ShA

APL Fishbone Ribbed Cleats

Different back coating materials see page 120

TOOTH PROFILE ACCORDING ISO 13050







| RPM (1/min)                | 0  | 20 | 40 | 60 | 80 | 100 | 200 | 300 | 400 | 500 | 750 | 1000 | 1500 | 2000 | 3000 | 4000 | 5000 | 8000 |
|----------------------------|----|----|----|----|----|-----|-----|-----|-----|-----|-----|------|------|------|------|------|------|------|
| F <sub>p spec</sub> (N/cm) | 76 | 75 | 74 | 73 | 72 | 71  | 65  | 62  | 60  | 57  | 53  | 50   | 45   | 42   | 38   | 35   | 32   | 25   |

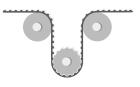
Minimum suggested number of teeth in clamp for linear movement: 7- HP cords minimum suggested number of teeth in clamp 10


|        | Belt width (mm)          | 10   | 15    | 20    | 30    | 50    | 85    | 100    |
|--------|--------------------------|------|-------|-------|-------|-------|-------|--------|
| Steel  | Max Traction Load (N)    | 1425 | 2135  | 3085  | 4750  | 8075  | 14750 | 17500  |
|        | Breaking Strength (N)    | 5700 | 8550  | 12350 | 19000 | 32300 | 56050 | 66500  |
|        | Elongation at MTL (mm/m) | 4    | 4     | 4     | 4     | 4     | 4     | 4      |
| Kevlar | Max Traction Load (N)    | 1185 | 1780  | 2570  | 3955  | 6725  | 12285 | 14580  |
|        | Breaking Strength (N)    | 4745 | 7120  | 10285 | 15830 | 26910 | 46695 | 55405  |
|        | Elongation at MTL (mm/m) | 8    | 8     | 8     | 8     | 8     | 8     | 8      |
| HP     | Max Traction Load (N)    | 2160 | 3460  | 4755  | 7785  | 12975 | 24125 | 27770  |
|        | Breaking Strength (N)    | 8650 | 13840 | 19030 | 31140 | 51900 | 91690 | 105530 |
|        | Elongation at MTL (mm/m) | 4    | 4     | 4     | 4     | 4     | 4     | 4      |

#### **MEGALINEAR RPP8 OPEN-END**

#### **FLEXION RESISTANCE**







|                      | Z <sub>min</sub> | Z <sub>min</sub> | Idler min dia (mm) | Z <sub>min</sub> | Idler min dia (mm) |
|----------------------|------------------|------------------|--------------------|------------------|--------------------|
| Standard steel cords | 18               | 20               | 100                | 18               | 45                 |
| Kevlar cords         | 18               | 20               | 100                | 18               | 45                 |
| High power cords     | 30               | 34               | 180                | 30               | 60                 |

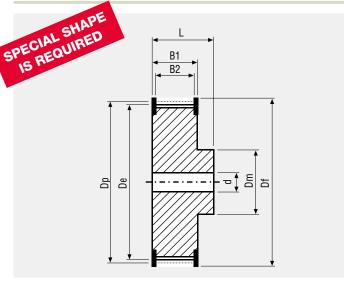
#### JOINED BELT INFORMATION

- Minimum splice length 900 mm
- Traction and tooth resistances = 50% less than open-end
- · Joined belt can be used only in conveyor systems
- Rolls with NFT, NFB, AVAFC and APL can be joined too
- Minimum diameters according above table
- For coated belts, minimum diameters on page 120



# HAJTASTE

**PULLEYS** (HP belts can't work on RPP or MTD standard pulleys, a special profile is required. Please contact Megadyne staff for more information)



| N°<br>Teeth | Dp     | De     | N°<br>Teeth | Dp     | De     |
|-------------|--------|--------|-------------|--------|--------|
| 18          | 45,86  | 44,49  | 44          | 112,04 | 110,67 |
| 22          | 56,02  | 54,65  | 48          | 122,23 | 120,86 |
| 24          | 61,12  | 59,74  | 54          | 137,51 | 136,14 |
| 26          | 66,21  | 64,84  | 64          | 162,97 | 161,60 |
| 28          | 71,30  | 69,93  | 72          | 183,35 | 181,97 |
| 30          | 76,39  | 75,02  | 80          | 203,72 | 202,35 |
| 32          | 81,49  | 80,12  | 90          | 229,18 | 227,81 |
| 34          | 86,58  | 85,21  | 112         | 285,20 | 283,83 |
| 36          | 91,67  | 90,30  | 144         | 366,69 | 365,32 |
| 38          | 96,77  | 95,39  | 168         | 427,81 | 426,44 |
| 40          | 101,86 | 100,49 | 192         | 488,92 | 487,55 |

#### **MEGALINEAR RPP14 OPEN-END**

#### **BELT CHARACTERISTICS**

| STANDARD WIDTHS (mm) | 40  | 55  | 85   | 115  | 150  |
|----------------------|-----|-----|------|------|------|
| Weight (gr/m)        | 505 | 610 | 1080 | 1465 | 1958 |

Standard compound: white Polyurethane

thermoplastic 92 ShA

Standard back cover: none

Standard tooth cover: nylon fabric (NFT)

Standard cords: S and Z torsion zinked steel

Standard width tolerance: +/- 1 mm
Standard thickness: 10 +/- 0,4 mm
Standard length tolerance: +/- 0,8 mm/m

Standard roll length: 100 m


Belt options on request with minimum quantity:

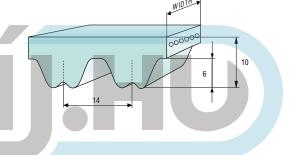
Nylon fabric back Antistatic nylon fabric AVAFC 60/70/85 ShA

APL Fishbone Ribbed Cleats

Different back coating materials see page 120

TOOTH PROFILE ACCORDING ISO 13050





# HAJTASTECHNIKAShu

#### **TOOTH RESISTANCE**

| RPM (1/min)                | 0   | 20  | 40  | 60  | 80  | 100 | 200 | 300 | 400 | 500 | 750 | 1000 | 1500 | 2000 | 3000 | 4000 | 5000 |
|----------------------------|-----|-----|-----|-----|-----|-----|-----|-----|-----|-----|-----|------|------|------|------|------|------|
| F <sub>p spec</sub> (N/cm) | 140 | 137 | 135 | 133 | 131 | 128 | 118 | 111 | 105 | 101 | 91  | 84   | 75   | 62   | 52   | 40   | 30   |

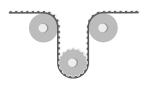
Minimum suggested number of teeth in clamp for linear movement: 8

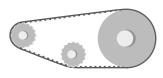
|       | Belt width (mm)          | 40    | 55           | 85     | 115    | 150    |
|-------|--------------------------|-------|--------------|--------|--------|--------|
| Steel | Max Traction Load (N)    | 15200 | 22000        | 35000  | 51025  | 67310  |
|       | Breaking Strength (N)    | 60800 | 83600        | 133000 | 178600 | 235600 |
|       | Elongation at MTL (mm/m) | 4     | 4            | 4      | 4      | 4      |
|       |                          | Δ.,,  | orago valuos |        |        |        |
|       |                          | Ave   | erage values |        |        |        |

#### **MEGALINEAR RPP14 OPEN-END**

#### **FLEXION RESISTANCE**







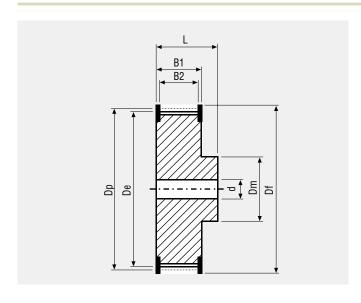
|                      | Z <sub>min</sub> | Z <sub>min</sub> | Idler min dia (mm) | Z <sub>min</sub> | Idler min dia (mm) |
|----------------------|------------------|------------------|--------------------|------------------|--------------------|
| Standard steel cords | 32               | 34               | 250                | 32               | 145                |

#### JOINED BELT INFORMATION

- Minimum splice length 900 mm
- Traction and tooth resistances = 50% less than open-end
- Joined belt can be used only in conveyor systems
- Rolls with NFT, NFB, AVAFC and APL can be joined too
- Minimum diameters according above table
- For coated belts, minimum diameters on page 120

**HAJTAS**T





| N°<br>Teeth | Dp     | De     | N°<br>Teeth | C   |
|-------------|--------|--------|-------------|-----|
| 32          | 142,60 | 139,81 | 72          | 320 |
| 34          | 151,52 | 148,73 | 80          | 356 |
| 36          | 160,43 | 157,64 | 90          | 40  |
| 38          | 169,34 | 166,55 | 112         | 499 |
| 40          | 178,25 | 175,46 | 144         | 64  |
| 44          | 196,08 | 193,29 | 168         | 748 |
| 48          | 213,90 | 211,11 | 192         | 85  |
| 56          | 249,55 | 246,76 | 216         | 962 |
| 64          | 285,20 | 282,41 |             |     |
|             |        |        |             |     |

| N°<br>Teeth | Dp     | De     |
|-------------|--------|--------|
| 72          | 320,86 | 318,07 |
| 80          | 356,51 | 353,72 |
| 90          | 401,07 | 398,28 |
| 112         | 499,11 | 496,32 |
| 144         | 641,71 | 638,92 |
| 168         | 748,66 | 745,87 |
| 192         | 855,61 | 852,82 |
| 216         | 962,57 | 959,78 |
|             |        |        |

#### **MEGALINEAR RPP14XHP OPEN-END**

#### **BELT CHARACTERISTICS**

| STANDARD WIDTHS (mm) | 40  | 55  | 85   | 115  | 150  |
|----------------------|-----|-----|------|------|------|
| Weight (gr/m)        | 640 | 900 | 1380 | 1890 | 2485 |

Standard compound: white Polyurethane

thermoplastic 92 ShA

Standard back cover:

Standard tooth cover: nylon fabric (NFT)


Standard cords: S and Z torsion zinked steel

Standard width tolerance: +/- 1 mm

Standard thickness: 10,2 +/- 0,5 mm Standard length tolerance: -0,4/-1,2 mm/m

Standard roll length: 100 m

TOOTH PROFILE ACCORDING ISO 13050





| RPM (1/min) | 0   | 20  | 40  | 60  | 80  | 100 | 200 | 300 | 400 | 500 | 750 | 1000 | 1500 | 2000 | 3000 | 4000 | 5000 |
|-------------|-----|-----|-----|-----|-----|-----|-----|-----|-----|-----|-----|------|------|------|------|------|------|
| F, (N/cm)   | 140 | 137 | 135 | 133 | 131 | 128 | 118 | 111 | 105 | 101 | 91  | 84   | 75   | 62   | 52   | 40   | 30   |

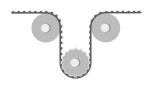
Minimum suggested number of teeth in clamp for linear movement: 12

|       | Belt width (mm)          | 40    | 55     | 85     | 115    | 150    |  |  |  |
|-------|--------------------------|-------|--------|--------|--------|--------|--|--|--|
| Steel | Max Traction Load (N)    | 19800 | 30316  | 47365  | 69940  | 92570  |  |  |  |
|       | Breaking Strength (N)    | 79200 | 115200 | 180000 | 244800 | 324000 |  |  |  |
|       | Elongation at MTL (mm/m) | 4     | 4      | 4      | 4      | 4      |  |  |  |
|       | Average values           |       |        |        |        |        |  |  |  |


#### **MEGALINEAR RPP14XHP OPEN-END**

#### **FLEXION RESISTANCE**

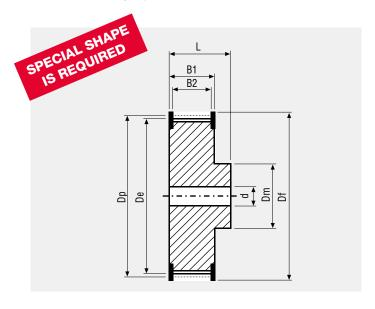




|                      | Z <sub>min</sub> | <b>Z</b> <sub>min</sub> | Idler min dia (mm) |
|----------------------|------------------|-------------------------|--------------------|
| Standard steel cords | 32               | 34                      | 250                |



PULLEYS (XHP belts can't work on RPP or HTD profile standard pulleys, a special profile is required. PLS contact Megadyne staff for more information)



| N°<br>Teeth | Dp     | De     | N°<br>Teeth | Dp     | De     |
|-------------|--------|--------|-------------|--------|--------|
| 32          | 142,60 | 139,81 | 72          | 320,86 | 318,07 |
| 34          | 151,52 | 148,73 | 80          | 356,51 | 353,72 |
| 36          | 160,43 | 157,64 | 90          | 401,07 | 398,28 |
| 38          | 169,34 | 166,55 | 112         | 499,11 | 496,32 |
| 40          | 178,25 | 175,46 | 144         | 641,71 | 638,92 |
| 44          | 196,08 | 193,29 | 168         | 748,66 | 745,87 |
| 48          | 213,90 | 211,11 | 192         | 855,61 | 852,82 |
| 56          | 249,55 | 246,76 | 216         | 962,57 | 959,78 |
| 64          | 285,20 | 282,41 |             |        |        |

#### **MEGALINEAR STD5 OPEN-END**

#### **BELT CHARACTERISTICS**

| STANDARD WIDTHS (mm) | 10 | 15 | 25 | 50  | 75  | 100 | 150 |
|----------------------|----|----|----|-----|-----|-----|-----|
| Weight (gr/m)        | 35 | 50 | 80 | 165 | 245 | 330 | 495 |

Standard compound: black Polyurethane

thermoplastic 92 ShA

Standard back cover: none

Standard tooth cover: antistatic nylon fabric (NFT)
Standard cords: S and Z torsion zinked steel

Standard width tolerance: +/- 0,5 mm
Standard thickness: 3,4 +/- 0,25 mm
Standard length tolerance: +/- 0,8 mm/m


Standard roll length: 100 m

Belt options on request with minimum quantity:

Nylon fabric back AVAFC 60/70/85 ShA

APL Cleats

Different back coating materials see page 120





#### TOOTH RESISTANCE

| RPM (1/min) |    |     |     |         |     |     |        |     |         |     |    |    |    |   |   |
|-------------|----|-----|-----|---------|-----|-----|--------|-----|---------|-----|----|----|----|---|---|
| F (N/cm)    | 04 | 0.4 | -00 | <br>0.4 | -00 | -00 | <br>05 | 0.4 | <br>-00 | 4-7 | 4- | 40 | 40 | _ | _ |

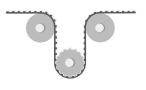
Minimum suggested number of teeth in clamp for linear movement: 7

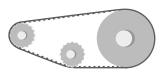
|       | Belt width (mm)          | 10   | 15   | 25   | 50    | 75    | 100   | 150   |
|-------|--------------------------|------|------|------|-------|-------|-------|-------|
| Steel | Max Traction Load (N)    | 670  | 1005 | 1805 | 3750  | 6065  | 6910  | 7810  |
|       | Breaking Strength (N)    | 2680 | 4020 | 7235 | 15005 | 23045 | 26260 | 27335 |
|       | Elongation at MTL (mm/m) | 4    | 4    | 4    | 4     | 4     | 4     | 4     |
|       |                          |      |      |      |       |       |       |       |

#### **MEGALINEAR STD5 OPEN-END**

#### **FLEXION RESISTANCE**








|                      | Z <sub>min</sub> | Z <sub>min</sub> | Idler min dia (mm) | $\mathbf{Z}_{\min}$ | Idler min dia (mm) |
|----------------------|------------------|------------------|--------------------|---------------------|--------------------|
| Standard steel cords | 12               | 13               | 60                 | 12                  | 20                 |

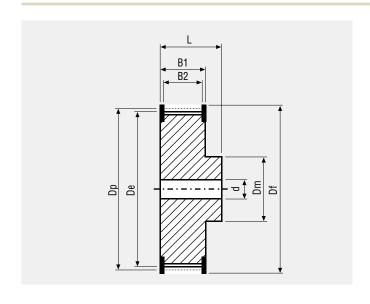
#### JOINED BELT INFORMATION

- Minimum splice length 900 mm
- Traction and tooth resistances = 50% less than open-end
- Joined belt can be used only in conveyor systems
- Rolls with NFT, NFB, AVAFC and APL can be joined too
- Minimum diameters according above table

HAJTAS

• For coated belts, minimum diameters on page 120





| N°<br>Teeth | Dp    | De    | N°<br>Teeth | Dp     | De     |
|-------------|-------|-------|-------------|--------|--------|
| 12          | 19,10 | 18,14 | 28          | 44,58  | 43,60  |
| 14          | 22,29 | 21,32 | 30          | 47,77  | 46,79  |
| 15          | 23,88 | 22,91 | 32          | 50,95  | 49,79  |
| 16          | 25,47 | 24,50 | 36          | 57,32  | 56,34  |
| 18          | 28,66 | 27,69 | 40          | 63,69  | 62,70  |
| 20          | 31,84 | 30,87 | 44          | 70,06  | 69,07  |
| 22          | 35,03 | 34,05 | 48          | 76,43  | 75,43  |
| 24          | 38,21 | 37,24 | 60          | 95,54  | 94,53  |
| 26          | 41,40 | 40,42 | 72          | 114,64 | 113,63 |

#### **MEGALINEAR STD8 OPEN-END**

#### **BELT CHARACTERISTICS**

| STANDARD WIDTHS (mm) | 10 | 12 | 15 | 20  | 30  | 50  | 85  |
|----------------------|----|----|----|-----|-----|-----|-----|
| Weight (gr/m)        | 65 | 75 | 85 | 120 | 185 | 325 | 530 |

Standard compound: black Polyurethane

thermoplastic 92 ShA

Standard back cover: none

Standard tooth cover: antistatic nylon fabric (NFT)
Standard cords: S and Z torsion zinked steel

Standard width tolerance: +/- 0,5 mm
Standard thickness: 5,1 +/- 0,25 mm
Standard length tolerance: +/- 0,8 mm/m

Standard roll length: 100 m


Belt options on request with minimum quantity:

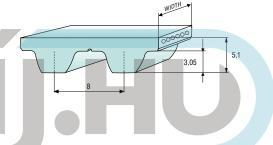
Nylon fabric back AVAFC 60/70/85 ShA

APL Fishbone Ribbed Cleats

Different back coating materials see page 120

TOOTH PROFILE ACCORDING ISO 13050





# **TOOTH RESISTANCE**



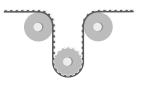
Minimum suggested number of teeth in clamp for linear movement: 7


|               | Belt width (mm)          | 10   | 12   | 15   | 20    | 30    | 50    | 85    |
|---------------|--------------------------|------|------|------|-------|-------|-------|-------|
| HP = Standard | Max Traction Load (N)    | 1425 | 1660 | 2135 | 3085  | 4750  | 8075  | 14750 |
|               | Breaking Strength (N)    | 5700 | 6650 | 8550 | 12350 | 19000 | 32300 | 56050 |
|               | Elongation at MTL (mm/m) | 4    | 4    | 4    | 4     | 4     | 4     | 4     |
| Kevlar        | Max Traction Load (N)    | 1185 | 1385 | 1780 | 2570  | 3955  | 6725  | 12285 |
|               | Breaking Strength (N)    | 4745 | 5540 | 7120 | 10285 | 15830 | 26910 | 46695 |
|               | Elongation at MTL (mm/m) | 8    | 8    | 8    | 8     | 8     | 8     | 8     |
| HF            | Max Traction Load (N)    | 840  | 1050 | 1365 | 1890  | 2940  | 5040  | 9170  |
|               | Breaking Strength (N)    | 3360 | 4200 | 5460 | 7560  | 11760 | 20160 | 34860 |
|               | Elongation at MTL (mm/m) | 5    | 5    | 5    | 5     | 5     | 5     | 5     |
|               |                          |      |      |      |       |       |       |       |

#### **MEGALINEAR STD8 OPEN-END**

### **FLEXION RESISTANCE**







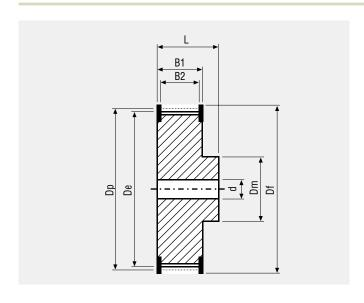
|                        | <b>Z</b> <sub>min</sub> | Z <sub>min</sub> | Idler min dia (mm) | Z <sub>min</sub> | Idler min dia (mm) |
|------------------------|-------------------------|------------------|--------------------|------------------|--------------------|
| HP = standard          | 20                      | 24               | 100                | 20               | 50                 |
| Kevlar cords           | 20                      | 24               | 100                | 20               | 50                 |
| High Flexibility cords | 16                      | 24               | 60                 | 22               | 40                 |

#### JOINED BELT INFORMATION

- Minimum splice length 900 mm
- Traction and tooth resistances = 50% less than open-end
- Joined belt can be used only in conveyor systems
- Rolls with NFT, NFB, AVAFC and APL can be joined too
- Minimum diameters according above table
- For coated belts, minimum diameters on page 120



# HAJTASTE



| N°<br>Teeth | Dp     | De     | N°<br>Teet |
|-------------|--------|--------|------------|
| 22          | 56,05  | 54,65  | 48         |
| 24          | 61,14  | 59,75  | 56         |
| 26          | 66,24  | 64,84  | 64         |
| 28          | 71,33  | 69,93  | 72         |
| 30          | 76,43  | 75,02  | 80         |
| 32          | 81,52  | 80,12  | 90         |
| 34          | 86,62  | 85,21  | 112        |
| 36          | 91,71  | 90,30  | 144        |
| 38          | 96,81  | 95,40  | 168        |
| 40          | 101,91 | 100,49 | 192        |
| 44          | 112 10 | 110.68 |            |

| N°    | D.     | Do     |
|-------|--------|--------|
| Teeth | Dp     | De     |
| 48    | 122,29 | 120,86 |
| 56    | 142,67 | 141,23 |
| 64    | 163,05 | 161,60 |
| 72    | 183,43 | 181,98 |
| 80    | 203,82 | 202,35 |
| 90    | 229,29 | 227,81 |
| 112   | 285,35 | 283,84 |
| 144   | 366,87 | 365,32 |
| 168   | 428,02 | 426,44 |
| 192   | 489,17 | 487,55 |
|       |        |        |